

12400 Earl Jones Way Louisville, KY 40299 rev-a-shelf.com **Customer Service:** 800-626-1126





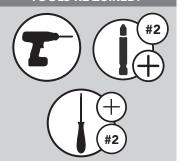




## **INSTALLATION INSTRUCTIONS**

## CWSTR/CWSBR/TRC/BRC/TBC SERIES

## TOOLS REQUIRED:



#### **ESTIMATED ASSEMBLY TIME:**

# **10 MIN**

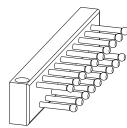
#### **CARE AND MAINTENANCE:**

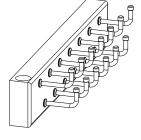
Clean with a damp cloth and wipe parts dry.

#### NOTE:

Note: These units can be unassembled and flipped.

#### A. (CWSTR SERIES)





A. (CWSBR SERIES)

 Parts List

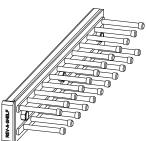
 No.
 Description
 Oty

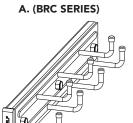
 A
 Carriage
 1

 B
 Euro Screw
 2

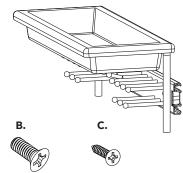
 C
 Wood Screw
 2-3

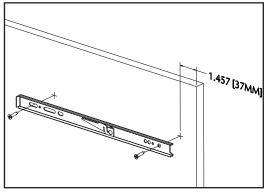
#### A. (TRC SERIES)

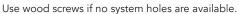


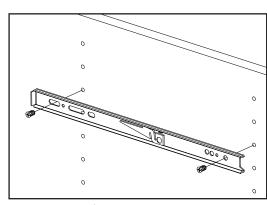


### A. (TBC SERIES)









Use Euro screws if system holes are available.

